Instructions: TC219485 Non-Sparking Temperature Detector (x) II 3 G Ex nA IIC Gc U

Document 2222260 Rev. A

1. Description

Thermocouple temperature detector probe. Designed for installation within a bearing. Operating temperature range: -50°C to 125°C.

2. Attestation of Conformity

This Attestation of Conformity is issued under the sole responsibility of the manufacturer.

Temperature detector type: TC219485.

The product defined above is in conformity with the following relevant legislation:

ATEX Directive 2014/34/EU

EN 60079-0:2012+A11:2013 Explosive atmospheres - Part 0: Equipment - General requirements EN 60079-15:2010 Explosive atmospheres - Part 15: Equipment protection by type of protection "n"

Rob Bolland 11 July 2017 Rob Bohland, Ex Authorized Person

Minco Products, Inc 7300 Commerce Lane Minneapolis, MN 55432 USA

3. Installation Instructions

The TC219485 thermocouple probe is designed to be installed by threading the spring-loaded fitting into the process (typically a bearing). The probe may be directly immersed in an electrically non-conductive fluid (such as oil) or installed in a dry bore.

The included cable gland is intended to seal around the elastomer-filled cable and prevent or reduce oil seepage past the bearing housing.

Care should be taken to prevent the epoxy-potted end from being immersed in conductive liquids. The tip of the probe must be protected against mechanical danger. Installation within a bearing or other rigid bore completes the enclosure and provides sufficient protection from mechanical impact.

4. Special Conditions of Use

Maximum voltage: ≤ 30 V

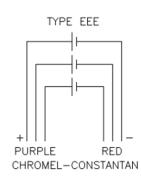
Electrical Data

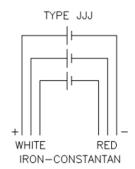
Maximum voltage: ≤ 30 V

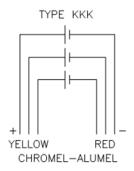


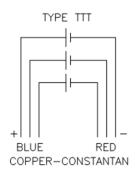
6. Electrical Connections

SCHEMATIC DIAGRAMS









7. Marking Example

MINCO

Minneapolis, MN USA Model: TC219485

Lot batch: 123456-*-*-001 (Ex) II 3 G Ex nA IIC Gc U

